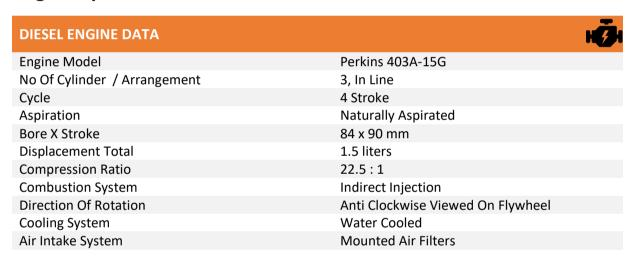


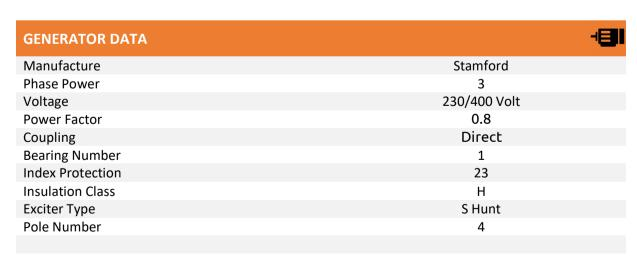
GP 13





Engine Specifications









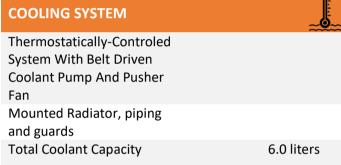



GP 13

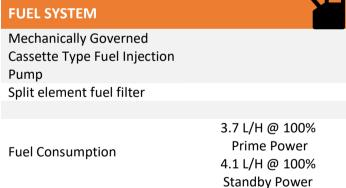
Rating 50 Hz (1500 RPM)	KVA	KW
Continuous (C)		
Prime (P)	13	10
Standby (S)	15	12


LUBRICATING SYSTEM	
Spin-on full flow lub oil filter	
Wet steel sump with filler	
and dipstick	
Total Lubrication Capacity	6.0 Liters

SAFETY DEVICE Low Oil Pressure High Water Temperature and Overspeed









ELECTRICAL EQUIPMENT 12 volt Electronic Shut Off Solenoid (ESOS) energised to run 12 volt starter motor and 12 volt 15 amp alternator with DC output Glow plug cold start aid and heater/starter switch Oil pressure and coolant temperature switches



GP 13

Weight & Dimensions

DIMENSION		OPEN	SILENT
Length	mm	1320	1650
Width	mm	700	900
Height	mm	1160	1100
Weight	Kg	497	721

L







